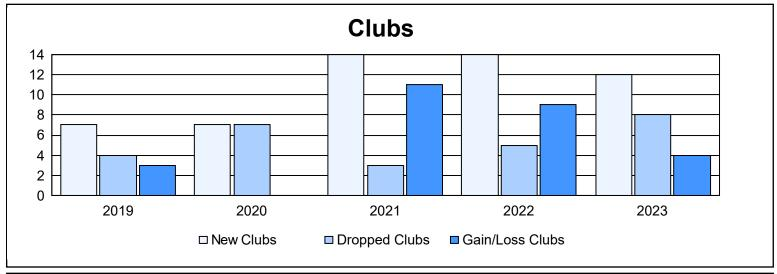
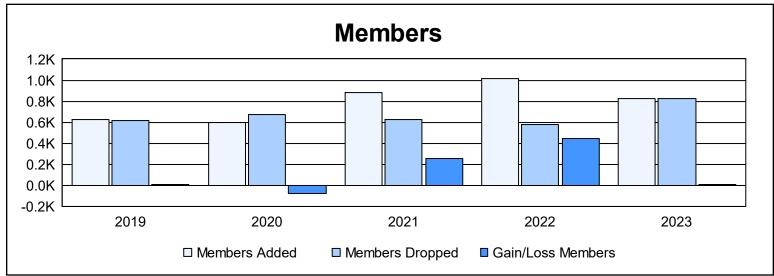
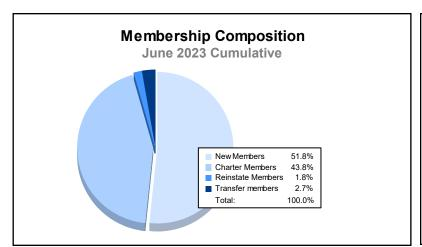
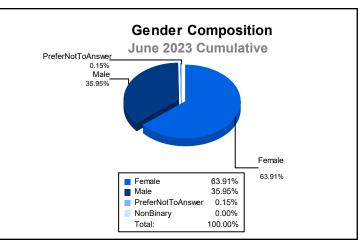
District 307B2 As of June 2023 Cumulative

Year	New Clubs	Dropped Clubs	Gain/ Loss Clubs	New Members	Charter Members	Reinstate Members	Transfer Members	Total Member Added	Total Members Dropped	Gain/ Loss Members
2018-2019	7	4	3	363	241	12	5	621	616	5
2019-2020	7	7	0	398	167	24	3	592	674	-82
2020-2021	14	3	11	485	352	31	12	880	626	254
2021-2022	14	5	9	622	367	25	5	1,019	577	442
2022-2023	12	8	4	428	362	15	22	827	824	3
Average	11	5	5	459	298	21	9	788	663	124









MBR0065 Page 2 of 2 3/6/2024 2:33:33PM